One-step-One-Hour ELISA For determination of clenbuterol concentrations in serum, urine, tissue, and animal feed

Description

Clenbuterol, often referred to as "Clen", is a potent beta-2 agonist that can stimulate beta-2 receptors in mammals, which in turn leads to fat loss by allowing the body to release and burn more stored fat. It has been used as a performance-enhancing drug by athletes and bodybuilders (now banned by IOC), and has been illegally used for decades in the veterinary world to increase the lean yield of livestock.

Clenbuterol can cause a multitude of adverse effects upon entering the human body, such as dizziness, nausea, diarrhea, agitation, muscle cramps, hypertension, and even acute myocardial infarction (heart attack). Therefore, it has been banned in many countries to be used on food-producing animals.

The Clenbuterol Ultra-Sensitive Fast ELISA Kit is a Fast, ultra-sensitive, and accurate assay to determine the presence of Clenbuterol at the pg level in serum/plasma, feed, urine, and tissue samples of animals. This kit provides a vital tool to prevent the consumption of food tainted with this toxic chemical.

Tribioscience's Clenbuterol Ultra-Sensitive Fast ELISA Kit provides a flexible accurate, sensitive, and time-saving approach to determine the presence of Clenbuterol in animal tissue (e.g. chicken, beef, fish, or shrimp), honey, or milk, providing a vital tool to prevent consumption of food tainted with Clenbuterol.

Intended Use

The Clenbuterol Ultra-Sensitive Fast ELISA Kit utilizes competitive ELISA for the quantitative and qualitative analysis of Clenbuterol in serum, plasma, urine, tissue and feed of farm animals. The limit of detection (LOD) of Clenbuterol in ELISA Kit is 0.01ng/ml (0.01ppb).

Safety Instructions

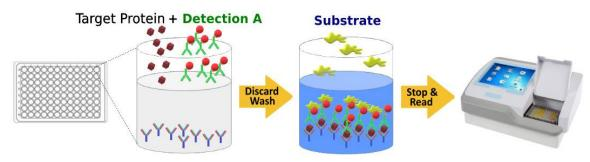
To receive complete safety information on this product, contact Tribioscience, Inc. and request Material Safety Data Sheets (MSDS).

Assay Principle

The Clenbuterol Ultra-Sensitive Fast ELISA Kit is a competitive enzyme-labeled immunoassay (Fig. 1). The 96-well plate has been pre-coated with an anti-clenbuterol antibody. During the assay, Clenbuterol standard or samples are added to test wells, followed by adding horse radish peroxidase (HRP)-Clenbuterol conjugate, which will compete with Clenbuterol in standard or sample for binding to antibody during the 30-minute incubation. After plate wash, an ultra-sensitive TMB substrate is added to the wells leading to a colored product only in the presence of HRP, and optical density is inversely related to Clenbuterol constructed in the samples. The accurate concentration of clenbuterol can then be determined by using the standard curve constructed in the same run.

The kit main feature is that the kit uses our novel proprietary approaches to combine samples and detections into a one-step instead of the complicated traditional methods. It makes the assay simple, easy, accurate and fast. The measurement can be finished in 1 hour, not need 4-5 hours.

Fig. 1. Simple Procedures



Clenbuterol Fast ELISA (Catalog: TBS21111)

KIT CONTENT AND STORAGE CONDITIONS

| PART | PART# | DESCRIPTION | STORAGE OF OPENED/ RECONSTITUTED |
|-----------------------|-----------|---|---|
| Pre coated Microplate | TBS21111A | 96 well microplate (12 strips of 8 wells) coated with an antibody specific for clenbuterol. | Return unused wells to the foil pouch. Reseal along the entire edge of the zip-seal. May be stored for up to 1 month at 2-8 $^{\circ}$ C. |
| Clenbuterol Standard | TBS21111B | 100 µL of clenbuterol (81 ng/mL). | Aliquot and store at -20 °C for up to 1 month in a manual defrost the freezer. Avoid repeated freeze-thaw cycles. |
| Detection A | TBS21111C | $80 \mu\text{L}$ of HRP- clenbuterol conjugate (100x) | |
| Assay Diluent | TBS21111D | 25 mL of a buffered protein base with preservatives. | |
| Wash Buffer | TBS3000W | 12 mL of concentrated solution (10x). | May be stored for up to 4 months at 2-8 °C. |
| TMB Substrate | TBS3000T | 10 mL of ultra-sensitive TMB substrate. | |
| Stop Solution | TBS3000S | 6 mL of 1 N sulfuric acid. | |

Store the unopened kit at 2-8 °C. Do not use past kit expiration date. The kit contains sufficient materials to run an ELISA on one 96 well plate.

Sample preparation

Meat (including fish and shrimp) sample:

- 1. Homogenize sample.
- 2. Weigh out 2.0 g homogenized sample.
- 3. Add 18 mL distilled water and 2 mL 1N HCl.
- 4. Homogenize and vortex for 3 min.
- 5. Centrifuge at 2000 rpm for 20 min at room temperature.
- 6. Take supernatant and adjust pH to 7-8 using 1N NaOH.
- 7. Centrifuge at 2000 rpm for 20 min at room temperature.
- 8. Use supernatant directly for ELISA assay.

Animal feed sample:

- 1. Weigh out 2.0 g homogenized sample.
- 2. Add 2ml ethyl acetate and mix by vortex thoroughly.
- 3. Centrifuge at 4000 rpm for 10 min at room temperature.
- 4. Take 1 mL supernatant.
- 5. Evaporate to dryness in a nitrogen evaporator.
- 6. Add 1 mL hexane to reconstitute.
- 7. Add 1 mL of sample diluent.
- 8. Vortex vigorously.
- 9. Centrifuge at 4000 rpm for 10 min at room temperature.
- 10. Discard upper layer, and transfer 50 μl bottom aqueous phase to ELISA plate.
- 11. Sample processed in this method has dilution factor of 2.

Urine samples:

- 1. Centrifuge at 4000 rpm for 5 min at room temperature.
- 2. Take supernatant and dilute 5-fold with sample diluent for ELISA assay.
- 3. Sample processed in this method has dilution factor of 5.

Assay Procedure

Equilibrate kit components at room temperature (20-25 °C) for at least 30 min prior to running the test, and thoroughly mix all liquid components before use.

Wash Buffer: Add 12 mL of Wash Buffer Concentrate(10x) to 108 mL of deionized distilled water to prepare 120 mL of Wash Buffer.

HRP-Clenbuterol Conjugate (Detection A): Prepare HRP working solution by diluting 1 part of HRP conjugate (100x) with 99 parts of Assay Diluent (1x) to HRP working solution (1x). For 1 plate, add 60 µL HRP-conjugate (100x) to 6 mL Assay Diluent.


Clenbuterol Standard Preparation:

1. Label test tubes as #1 through #8.

2. Pipet 405 µL of 1x Assay Diluent into tube #1, and 300 µL into tubes #2 to #8 as diagram below (Fig.2).

3. Add 45 μ L of Clenbuterol Standard stock solution (81ng/mL) to tube #1(8.1ng/mL) and mix.

4. Make 3x serial dilutions of the standard using the Tube#1(8.1ng/mL standard solution) from Tube #2 through #7 with sequential transfer of 150 μ L to the next concentration. Mix each tube thoroughly before the next transfer. The standard concentration in tube 1 through 7 will be 8.1, 2.7, 0.9, 0.3, 0.1, 0.03, and 0.01 ng/mL. Tube# 8 is Standard 0.



Assay Procedures:

- 1. Add $100\,\mu$ L of standard, sample, or control per well.
- Add 50 μL of Detection A to the above standard and sample of each well, thoroughly mix. Cover with the adhesive sealer. Incubate at RT for 30min.

3. Aspirate each well, and wash for 3 times by filling each well with 200 µL Wash Buffer. After the last wash, remove any remaining Wash Buffer by aspirating or decanting. Invert the plate and blot it against clean paper towels.

4. Add 100 μ L of **TMB Substrate** to each well. Incubate **at RT for 10-20min** (*Protect from light*). The color becomes blue. 5. Add 50 μ L of **Stop Solution** to each well. The color in the well should change from blue to yellow (gently tap the plate to ensure thorough mixing).

6. Determine the optical density of each well within 20 minutes, using a microplate reader at 450 nm. If wavelength correction is available, set to 540 nm or 570 nm. If wavelength correction is not available, subtract readings at 540 nm or 570 nm from the readings at 450 nm. This subtraction will correct for optical imperfections in the plate. Readings made directly at 450 nm without correction may be higher and less accurate.

Quantitative Calculation of Clenbuterol Concentration

A: Calculate B/B0: Dividing average absorbance of each standard and sample (B) by absorbance of the control of 0 ng/mL clenbuterol concentration, B0) to obtain percentage absorbance.

Percentage absorbance (%) = $100\% * (B/B_0)$.

B: Average absorbance of a standard or sample.

B₀: Average absorbance of 0 ng/mL control.

2011 © by Tribioscience 365 San Aleso Ave, Sunnyvale, CA 94085, USA Website: www.tribiosciences.com Tel: 408-498-0197 or or 833-697-8998 (Toll Free) Email: order@tribioscience.com

Clenbuterol Fast ELISA (Catalog: TBS21111)

B: A standard curve is obtained by graphing the percentage absorbance of standards (Y axis) versus their corresponding concentration (X axis), and clenbuterol concentration of can be read from this standard curve. Alternatively, clenbuterol concentration in the samples can be calculated with regression equation correlating percentage absorbance to clenbuterol concentration. Graphing software can also be used for quick analyses of samples.

Typical Data

This standard curve is provided for demonstration only. A standard curve should be generated for each set of samples assayed. Fig. 3 is an example of typical Data.

| Range of Standard Curve: | 0-8.1 ng/ml |
|---------------------------|-------------------|
| Assay Quantitative Range: | 0.01 - 8.1 ng/ml |
| Assay Time: | 50 min |

Limit of Detection (LOD):

Meat (after calculation of dilution factor): 0.1 ppb.

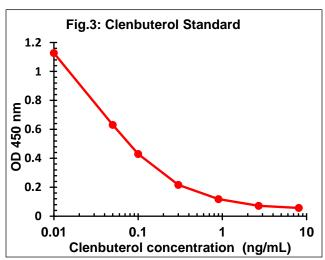
Recovery: 80-130%

Sensitivity:

(Sensitivity is defined as the average of absorbance from 6 zero-standards minus 3 times of standard deviation): 0.015 ng/ml.

Precision:

| Intra-assay CV | <10% |
|----------------|------|
| Inter-assay CV | <15% |



Precautions

1. Assay kit should be stored at 2-8°C and avoid freezing conditions; unused test strips should be sealed in re-closable bag; colorless substrate is sensitive to light so prolonged exposure to light needs to be avoided.

2. Reagents should be brought to room temperature (20-25°C) prior to use. A room temperature of lower than 20°C or failure to equilibrate reagents or samples to room temperature could result in low OD readings for all samples. All reagents should be put back into 2-8°C storage immediately after use.

3. Do not use reagents beyond expiration date.

Storage and Expiration Date

Storage: All components of the kit should be stored at 2-8°C. Expiration Date: This kit expires 12 months after manufacturing date.

Technical Assistance

For ordering or technical assistance regarding this kit, or for additional information about Tribioscience products, please email: <u>support@tribioscience.com</u> or call (408) 498-0197, or 833-697-8998 (Toll Free).

Relative Product

Clenbuterol Rapid Test for Tissue Samples (TBS11112) Clenbuterol Rapid Test for Urine Samples (TBS11111) Ractopamine rapid detection test strip (TBS11131) Ochratoxin A test strip (TBS11161) Shiga Toxin (STX) Rapid Test Strip (TBS11151) Vomitoxin / Deoxynivalenol (DON) Test Strip (TBS11156) Chloramphenicol Fast ELISA (TBS21121) Melamine Fast ELISA (TBS21104) Total Aflatoxin Fast ELISA(TBS21131) Ochratoxin-A Fast ELISA(TBS21133) Salbutamol ELISA (TBS21141)

For research use only.